


SPC CLICK TILE LOOSELAY TILE LVT

Product Guide for TOLI select made-to-order Tiles






LOOSELAY TILE

5mm thick LOOSELAY TILE has an excellent dimensional stability supported by glass fiber interlayer. And it will cover up subfloor irregularity after installation. It is also strongly recommened to use raised floor, and it can be well-coordinated with carpet tiles. It will support rearrangement of floor plan with its reusable property together with tackifier adhesive.





SPC CLICK TILE

Tiles will get tightly joined together by tongue-and-groove joints. Convenient installation with no use of adhesive is much advantageous, as well as easy maintenance. It also shows an excellent durability against traffic. It can be used for many applications.





MADE TO ORDER

TOLI select is made-to-order resilient floor tile series. Design and color can be selected from many variations. Flooring type also can be selected from the series of SPC CLICK TILE, LOOSELAY TILE and LVT.

TOLI select is characterized by its abundant designs and sizes. Enjoy the ease of installation and maintenance.

TOLI select is suitable for the use at residence, office, hotel, school, commercial or many other facilities.

Ordering Guide for TOLI select

Select Product Category

Select your preferred product from SPC, LLT, and LVT. (e.g. SPC)



2 Select Size

Please refer to the Chart below and select your preferred size. (e.g. 12 x 24)

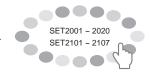
[Product Size Chart 1 O : available

[Troduct Gize Ghart] O. available					
in	12.09 × 24.02	7.09×47.99	8.94×47.99	12×18	18×18
mm	307×610	180 x 1219	227×1219	304.8 × 457.2	457.2 × 457.2
SPC	0	0	0	_	_
LLT	_	_	_	_	0
LVT	_	_	_	0	0

in	18×24	18 × 36	6×36	7.25×48	9×48
mm	457.2×609.6	457.2 × 914.4	152.4 x 914.4	184.1 × 1219.2	228.6 × 1219.2
SPC	_	_	_	_	-
LLT	0	0	0	0	0
LVT	0	0	0	0	0

Select Color Code

Select your preferred color code. (e.g. SET2001)




Select Wear Layer

Select your preferred wear layer from 0.3mm or 0.5mm.

(e.g. 0.3mm)

* SPC and LLT are available only in 0.5 mm.



Select Beveling

Select your preferred bevel from Fine bevel or Non bevel. (e.g. Fine bevel)

* SPC and LVT wear layer with 0.3mm is available only in non-bevel.





6 Completed!

Reconfirm your selecting details before your order. Thank you so much for selecting TOLI Select!







SET2005



SET2006 SMOKY OAK





SET2002 GREYISH OAK



SET2003 AMERICAN WALNUT











SET2011 ROUGH SAWN OAK



SET2008 WHITEWASHED OAK



SET2012 BURNT OAK



SET2009 AGED PINE



SET2013 DUSK MAPLE



SET2010 GRUNGE WOOD



SET2014 OAK NOIR



SET2015 QUEBEC MAPLE



SET2018 BRIGHT ROSE WOOD



SET2016 CINNAMON OAK



SET2019 ENGLISH OAK



SET2017 SCANDINAVIAN OAK



SET2020 VINTAGE OAK







Installation method

LOOSELAY TILE (LLT)

Installation method	subfloor	Adhesive	Coverage
Tackifier-adhesive	Stainless steel, vinyl raised flooring, vinyl flooring	Eco GA 40 ~ 60¢	40 ~ 60g/m²
installation method	Dry mortar, wood flooring, Plywood	Eco GA Cement	60 ~ 100g/m²

Luxury Vinyl Tile (LVT)

Installation method	subfloor	Adhesive	Coverage
Ordinary installation	Dry concrete and mortar	TOLI Eco AR600	300g/m²
Installation method on humid concrete or mortar	Humid concrete or mortar	2-part moisture-resistant adhesive	-

Notes on selection & installation

There are slight shadings of color and pattern in every single tile. Such difference is not a manufacturing defect, and rather, makes whole floor look natural.

During installation, check the direction of arrows printed on the backing and keep the room temperature at 20°C or higher. The temperature change should be within 15°C. Floor tiles should be unpacked and placed at the job site 48 hours prior to the installation for adaptation to the temperature.

Pale-colored tiles will look dirtier when stained, than dark-colored ones. Compared to smooth-surfaced tiles, those with deeper emboss will trap dirt more easily.

During maintenance after installation, clean the floor with detergent. After rinsing with wet mop and drying, apply resin wax.

At initial maintenance, it's important to clean the floor surface thoroughly before waxing. According to traffic condition, increase the frequency of daily maintenance by mop or broom.

TOLI Corporation - Global Department

2-10-4 Higashi-Shinbashi, Minato-ku, Tokyo,

105-0021, Japan

Phone: +81-3-5403-2078 Fax: +81-3-5472-6307 https://toli-overseas.com/

TOLI Corporation Singapore Branch

1 North Bridge Road, #21-10, High Street Centre,

179094, Singapore Phone: +65-3138-5052 Fax: +65-6491-5234 https://toli-overseas.com/

TOLI (SHANGHAI) Corporation

Room 314, Building 1, No.55 Yuyao Rd., Jingan

ShangHai **200040** China Phone: +86-21-6071-0688 Fax: +86-21-6071-0560 http://www.tolish.com.cn

Dimensions for made-to-order

Туре	SPC CLICK TIILE	
Dimensions (in)	12.09×24.02 7.09×47.99 8.94×47.99	
Dimensions (mm)	307×610 180×1219 227×1219	
Thickness	5.0mm Wear layer 0.5mm (UV-reinforced coat)	
Structural diagram	UV Layer Highly Durable Wear Layer Decoration Layer SPC Core Layer IXPE Underlay	

Type	LOOSELAY TILE (LLT)
Dimensions (in)	18 × 18 18 × 24 18 × 36 6 × 36 7.25 × 48 9 × 48
Dimensions (mm)	457.2×457.2 457.2×609.6 457.2×914.4 152.4×914.4 184.1×121.29 228.6×1219.2
Thickness	5.0mm Wear layer 0.5mm (UV-reinforced coat)
Structural diagram	UV Layer Highly Durable Wear Layer Decoration Layer Middle Layer with Glass Fiber Vinyl Backing

Туре	Luxury Vinyl Tile (LVT)
Dimensions (in)	12×18 18×18 18×24 18×36 6×36 7.25×48 9×48
Dimensions (mm)	304.8 × 457.2 457.2 × 457.2 457.2 × 609.6 457.2 × 914.4 152.4 × 914.4 184.1 × 1219.2 228.6 × 1219.2
Thickness	3.0mm Wear layer 0.3mm (UV-reinforced coat) Wear layer 0.5mm (UV-reinforced coat)
Structural diagram	UV Layer Highly Durable Wear Layer Decoration Layer Vinyl Backing

M.O.Q.	100m²
Lead time	3 weeks *

^{*} Lead time may fluctuate according to order quantity. For updated information, contact TOLI sales rep.

TOLI Corporation is certified to ISO9001

Please dispose of sample books that are no longer needed in accordance with the laws and regulations of your country.